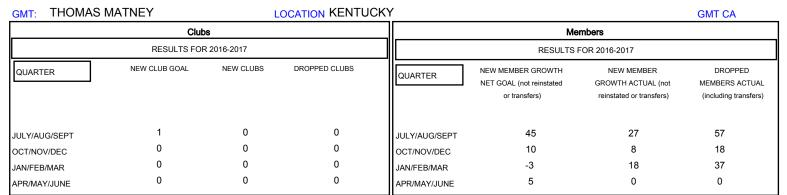
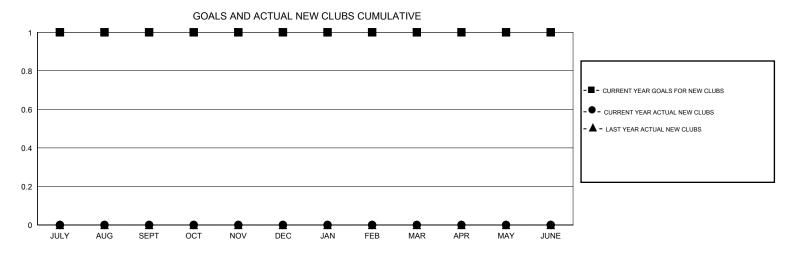


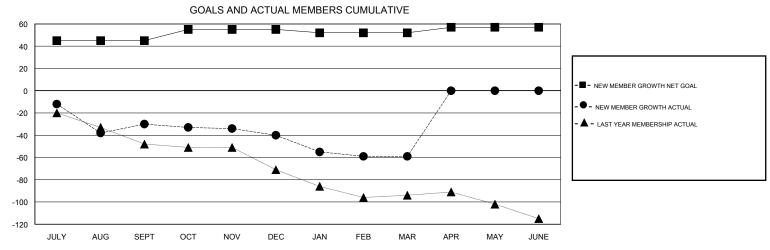
MONTHLY MEMBERSHIP PROGRESS REPORT

District 43 E

Results as of: 3/31/2017







DROPPED CLUBS: 0 DROPPED MEMBERS		22 CLUBS OF 35 ADDED 1 OR MORE NEW MEMBERS	GENDER DISTR MALE FEMALE	1BUTION 668 (71.37%) 268 (28.63%)	
DECEASED	18	CLICK HERE FOR CUMULATIVE	TOTAL FAMILY UNIT MEMBERS		196
CLUB CANCELLED OTHER	0 94	MEMBERSHIP DATA	FAMILY MEMBERS PAYING HALF DUES		100
TOTAL	112		5626		